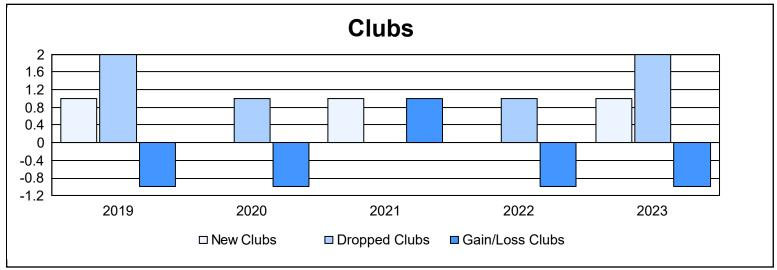
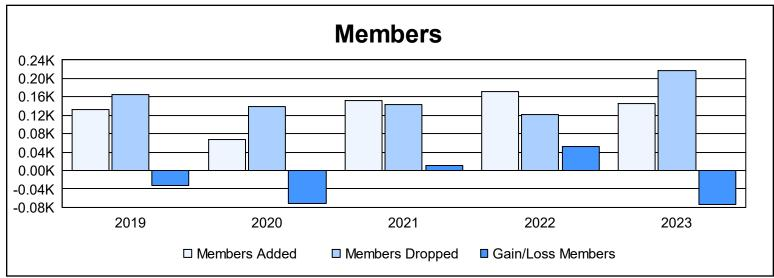
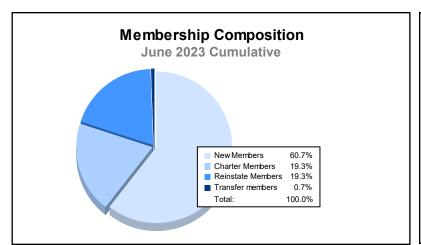
District LA 2

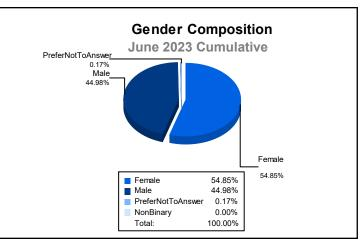
As of June 2023 Cumulative

Year	New Clubs	Dropped Clubs	Gain/ Loss Clubs	New Members	Charter Members	Reinstate Members	Transfer Members	Total Member Added	Total Members Dropped	Gain/ Loss Members
2018-2019	1	2	-1	104	22	0	6	132	165	-33
2019-2020	0	1	-1	64	0	3	0	67	139	-72
2020-2021	1	0	1	113	34	5	1	153	143	10
2021-2022	0	1	-1	156	1	3	12	172	121	51
2022-2023	1	2	-1	88	28	28	1	145	218	-73
Average	1	1	-1	105	17	8	4	134	157	-23









MBR0065 Page 2 of 2 5/10/2024 0:26:53PM